

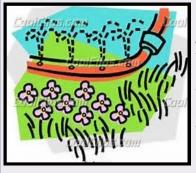
The Sage Gardener MUNIVERSITY Master garde



From the Editor... Bob Prchal



Watering the Garden



The amount of water that your garden will need is going to depend on the weather conditions in your area. The primary rule of summer watering is to water thoroughly and deeply each time and to allow the soil dry out between watering's. Deep watering will allow the plant's roots to grow deeper, where they are less likely to dry out, as well as the

added benefit of anchoring the plant into the ground better. Light, surface watering actually wastes water, because the water never actually reaches the root zone of the plant, and the moisture rapidly evaporates from the top inch of soil.

The best way to tell if your plants are receiving enough water is to take a trowel or shovel and dig down a few inches. The soil should be moist at least 3 or 4 inches deep to insure that the water is reaching the root zone of the plants. Of course, if you planted drought resistant plants in your garden, you won't have to water as often, but the principal of deep watering still applies. As the weather dries out, your container plants may need daily watering, especially if the pots are exposed to the drying sunlight. Push your finger into the soil in your container plantings at least once a day (more often on hot, dry days) to feel for moisture and be certain that plants are getting enough water. Apply water until it runs out the drainage holes.

Try to do your watering during the morning hours so that the leaves can dry off a bit before the hot sun hits them. Evening watering is sometimes acceptable if the temperatures are warm enough to insure that foliage dries before the temperature drops at night. (Wet foliage makes plants more susceptible to fungus and disease.).

from thegardenhelper.com



Meeting Minutes... submitted by Teri Boyd



President Sandy Frost convened the June 06, 2016 meeting to order @ 7 pm in the EOC Room of the Park County Courthouse

Attendance... Sandy Frost, Teri Boyd, Char Stewart-McCue, Donna Haman, Ann Hinckley, Karen Anderson, Rita Lewis, Darlene Manning, Kathy Clarkson, Rhonda Faulkner, Bob Prchal, Suzanne Larsen, Ronda McLean, Kim Pierson, Andi Pierson, Valerie Bates, Linda Pettengill and Mickey Waddell. **Interns:** Lisa Beaumont, Della Sheridan, Sharon Pearson, Jackie Van Noy, Brian Beauvais, and Nikki Andrews. **Guests:** Jeremiah Vardiman, Megan Bates, Kaylee Wight and Jeremiah Wight.

Approval of Minutes... accepted as submitted. Treasurer's Report... accepted as submitted.

Old Business...

- Park County Fair: Andi & Kim Pierson will coordinate. Signup for the sessions is needed.
- Junior Master Gardener program: Kathy Clarkson provided an update. This youth program (12 kids) is off to a good start.
- **Spring Plant Sale:** The May "Mother's Day" Plant Sale was a financial success. Thanks to all the contributing members.
- **Cody Garden Tour:** Suzanne provided an update and requested members sign up to cover all the yards. Five Gardens are on the tour. Members voted to approve Suzanne's request to be reimbursed for the new signage.
- Community Garden: Linda Pettengill reported the drip Irrigation system is complete.

Committee Reports and/or Announcements...

Covered under "Old" and New" Business

New Business...

- Member Recognitions: Kathy Clarkson completed her trainee requirements & received her Master Gardener badge
- Master Gardener Emeritus Status: Ann Hinckley was recognized and honored for her contributions.
- **September Member meeting:** Teri Boyd volunteered to host. Food contributions will be decided at August meeting.

Reminders...

- **Response to emails/Requests for activity support:** Because of the necessity to use email to get important information out or gain feedback from the membership, please respond accordingly when requests/feedback is requested. Let's respect and help the President or event organizer (s).
- WMGA Education Grants: Park County Master Gardeners should assess their educational needs and if there is a worthy project that needs assistance, consider applying to the WMGA.

Refreshments: Char McCue and Suzanne Larsen

Educational Program: Lisa Beaumont... Flower Farming as a business.

Adjournment... 8:45pm. Next Meeting: In Powell on July 11, 2016 @ 7:00 pm in the Extension meeting room at the Park County Fairgrounds.

Volume 12, Issue 6

Extension Musings... from Joyce Johnston

Seeing red isn't always a bad thing. If you're a hummingbird, red is a welcome sight, an appetizing come-on to a delicious meal of nectar. While hummingbirds will feed from flowers of all colors, they are inordinately tempted by the red and the tubular. Try a combination of annuals, perennials, and vines to create a wellrounded hummingbird garden.



Beardtongues (Penstemon species and hybrids, zone 4/5) come in

many colors (pink, red, yellow, blue) and all attract hummingbirds. They grow best in full sun and are drought tolerant once established. Heights range from 1-3 feet tall. Well-drained soil is a must.

Cardinal flower (Lobelia cardinalis, zone 3) is another North American native perennial, perfect for a sunny to part sunny spot with moist soil. This stately perennial (to 4 feet tall) has deeply saturated red flowers and new hybrids come in many shades of pink and burgundy.

Cypress vine (*Ipomoea quamoclit*) is a fast-growing annual vine for full sun. One of its other common names, hummingbird vine, attests to it attraction for hummers. Small, trumpet-shaped flowers are a vibrant red, and leaves are small, finely cut and quite delicate. This is a lovely plant for a vertical accent.

Columbine (Aquilegia canadensis, zone 4) is a native North American perennial that grows best in part to full sun. Delicate red and yellow flowers perch above deeply lobed, gray green foliage. Hybrid columbines in many other colors (yellow, blue, purple) are also attractive to hummingbirds.

Fuchsias (Fuchsia hybrids) are frost-tender perennials that prefer cool weather and grow best in part shade with good air circulation. They come in many shades of orange, red, and pink, and grow well in containers, hanging baskets, or in the ground.

Giant hyssop (*Agastache* species and hybrids, hardiness varies from zones 4-6) comes in many colors (orange, pink, purple). All are fragrant perennials with flowers that appeal to hummingbirds. In fact, giant hyssop is sometimes called hummingbird mint. These plants require excellent drainage; flowers will be most abundant in full sun.

Mexican catchfly (*Silene laciniata*, zone 5) is a wildflower for dry, infertile soil; it grows best when kept thirsty and hungry. Native to the southwestern U.S. from California to Texas, it's a full sun plant with deep orange blooms and fringed petals that's as irresistible to humans as it is to hummingbirds, although we tend not to drink from them.

Red beebalm (Monarda didyma, zone 4) might as well be called red hummingbird balm. Hummingbirds can't get enough of this plant and will visit each slender red tube in succession. Grow bee balm in full sun to part shade.

Red yucca (Hesperaloe parviflora, zone 5) is a classic xeric plant with a stiff, architectural rosette of foliage. This Texas native grows best in full sun and well-drained soil. Its strap-like, evergreen leaves are 2-3 feet tall, with the multi-flowered, red bloom spikes rising up to 4-5 feet above the foliage.

Trumpet vine (*Campsis radicans*, zone 4) is a fast growing, drought tolerant vine for full sun. The orange-red flowered varieties are generally more floriferous than yellow and are more appealing to hummingbirds. This is a vigorous grower that can get as much as 40 feet long at maturity. It needs a very sturdy trellis or arbor to support its growth and it can grow rampantly, so be sure to place this vine where it will not quickly grow out of bounds.

These are just a small sampling to whet your appetite and the appetites of your local hummingbird population.

Consider the salvias, red hot poker, Indian paintbrush. Think tubular, think reddish, and you're well on your way to creating a little piece of hummingbird heaven.

From www.acmeplant.com

Page 3

Canal Park Pics from Rita Lewis



New Website from Rachel Vardiman

Just an FYI... the Master Gardener newsletters are being uploaded to our new website. Not sure how many of you have had a chance to look at it yet, but here is the address:

<u>http://wyoextension.org/parkcounty/horticulture/</u> park-county-master-gardeners/

We have a lot of potential here, so let us know if you have thoughts on the webpage.

~ ~ Rachel Vardiman

Meeting Pics... From Darlene Manning



Lisa Beaumont... Program speaker

Kathy Clarkson receiving her New Member Badge

4-H Kids Garden Pics from Rachel Olsen



Volume 12, Issue 6

Importance of Volunteer Service... Park County Master Gardeners

Aiding Park County Horticulture & the University of Wyoming

Redoubles number of contacts... better service to the public

Expands 'pool of resources'... increased manpower

Increases the number of 'work' hours to address questions and/or make yard calls

Permits the Horticulturalist to work one-on-one with more clients

Allows more time for development of educational materials and programs

Extends the Horticulture season... extra, available resources

Powell Community Garden Activities from Sandy Frost & Linda Pettengill



Tips from Joyce Johnston... from Handyman Magazine

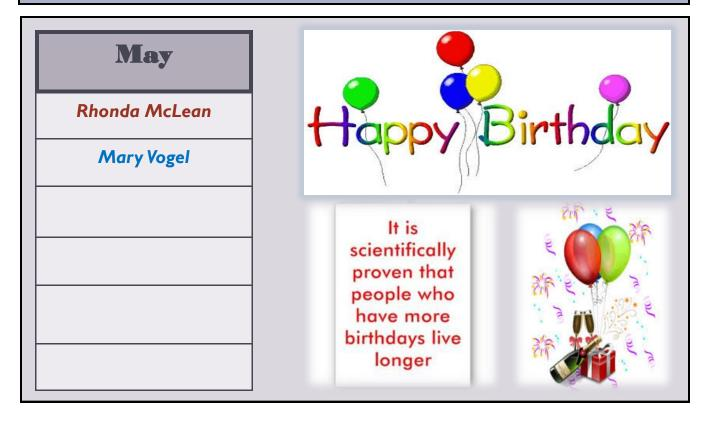
Portable potting Idea



Plywood shelf creates a stable surface

Cut a piece of plywood roughly to the shape of your wheelbarrow's back end and screw a few wood cleats along the sides to keep it from slipping off while you wheel. Now you'll have both soil and a potting surface right at hand when you take the wheelbarrow to the garden.

Member Birthdays



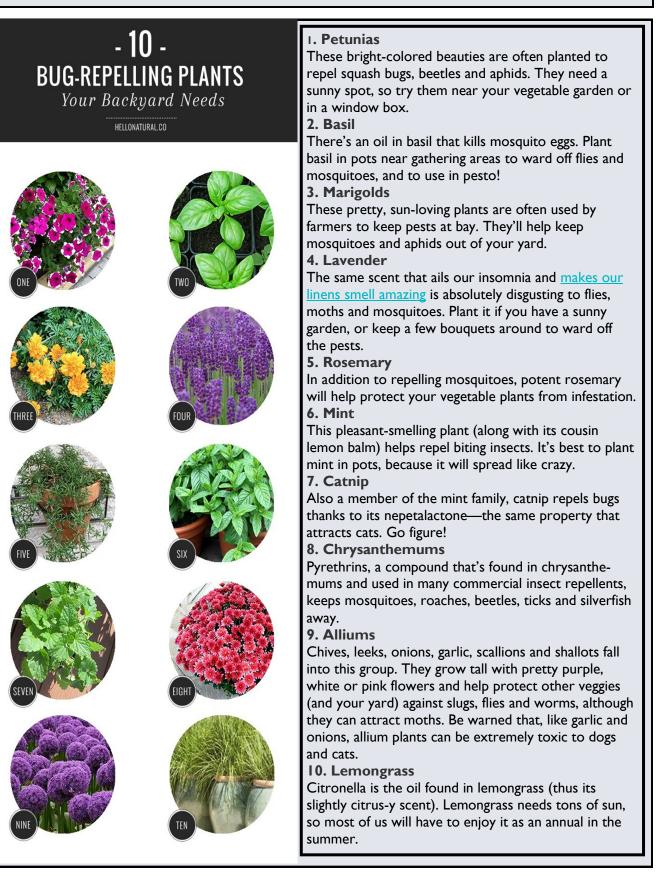
2016 Educational Opportunities

Adult Gardening Workshops @ Thomas the Apostle Center ~ Gardening and Care for Creation ~ **Theme:** 21st Century Gardening in the North American Steppe Series Workshop Date Cost Saturday, May 7 Partnered with PCMG. Workshops: \$25 9 am to 12 pm "Birds of the Steppe", with Ellie Wiser & Pre-registration required "Building a Bird House", with Sandra Frost. "Design With Nature" Susan Tweit, writer and Saturday, June II \$25 plant biologist 9 am to 12 pm Pre-registration required "A Kitchen Gardener's Grocery List: Varieties for Saturday, July 23 \$25 Inspired Cuisine" Carol O'Meara, Entomologist 9 am to 12 pm lunch included from Boulder "Inspired by Nature: Making Western Gardens \$25 Saturday, August 20 that Mirror the Beauty of Our Prairies, Chapar-9 am to 12 pm lunch included rals, and Deserts" Lauren Springer Ogden, garden designer and horticulturist. Saturday, Septem-"Annuals for Weather Resilient Color" \$25 ber 10 Marcia Tatroe, gardener and lecturer lunch included 9 am to 12 pm -Saturday, October "Cooking With Lentils" Ronda McLean 22 10 am to 12 pm Friday and Saturday, "Lentil Underground" Liz Carlisle and Dave Oien. October 28 & 29 Times TBA later

Volume 12, Issue 6

Page 9

10 bug repelling plants to try by Dana Raidt from Pinterest





The Sage Gardener

2016 Officers

President... Sandy Frost Vice President... Kendra Morris Secretary... Teri Boyd Treasurer... Rhonda Faulkner



Committee Chairs

Newsletter... Bob Prchal Scrapbook/Historian... Cathy Swartz Park County Fair... Andi & Kim Pierson

Cody Garden Tour... Suzanne Larsen Park County Delegates... Bob Prchal & Sandy Frost

Change of Address/Phone/"e" Mail... Rachel Olsen (Powell) or Rachel Vardiman (Cody)



Volume 12, Issue 6

June 2016

'Newsletter of the Park County

Master Gardeners'

~~ Content cannot be altered or

changed ~~

know all the dirt.

REMEMBER... Keep it pithy!

Jeremiah Vardiman

Extension Educator 655 EAST 5TH POWELL, WYOMING 82435

(307) 754-8836

~ ~

Bobbie Holder

Horticulturalist

1002 SHERIDAN AVENUE CODY, WYOMING 82414

> ~ ~ (307) 527-8560

Joyce Johnston

Horticulturalist

655 5TH STREET POWELL, WYOMING 82435

(307) 754-8836

~ ~

THE UNIVERSITY OF WYOMING IS AN EQUAL OPPORTUNITY/AFFIRMATIVE ACTION INSTITUTION.